

KM2520QBC-D03

Subminiature Solid State Lamp



DESCRIPTIONS

- The Blue source color devices are made with InGaN Light Emitting Diode
- · Electrostatic discharge and power surge could damage the LEDs
- . It is recommended to use a wrist band or anti-electrostatic glove when handling the LEDs
- · All devices, equipments and machineries must be electrically grounded

FEATURES

- Subminiature package
- Gull wing lead
- Long life solid state reliability
- · Low package profile
- Moisture sensitivity level: 3
- Package: 1000 pcs / reel
- RoHS compliant


APPLICATIONS

- Backlight
- Status indicator
- · Home and smart appliances
- Wearable and portable devices
- · Healthcare applications

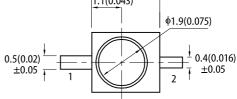
ATTENTION

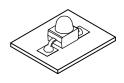
Observe precautions for handling electrostatic discharge sensitive devices





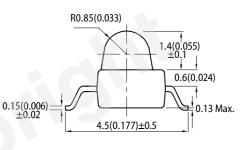
PACKAGE DIMENSIONS

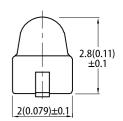




ĸ

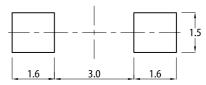
⊸ 2





RECOMMENDED SOLDERING PATTERN

(units : mm; tolerance : ± 0.1)



Notes

1. All dimensions are in millimeters (inches).

All dillefisions are in minimizers (incres).
 Tolerance is ±0.25(0.01") unless otherwise noted.
 Lead spacing is measured where the leads emerge from the package.
 The specifications, characteristics and technical data described in the datasheet are subject to change

without prior notice.
 5. The device has a single mounting surface. The device must be mounted according to the specifications.

SELECTION GUIDE

Part Number	Emitting Color	Lens Type	lv (mcd) @ 20mA ^[2]		Viewing Angle ^[1]
Fart Number	(Material)	Lens Type	Min.	Тур.	201/2
KM2520QBC-D03	Blue (InGaN)	Water Clear	500	1300	20°

Notes

1. 01/2 is the angle from optical centerline where the luminous intensity is 1/2 of the optical peak value.
 2. Luminous intensity / luminous flux: +/-15%.
 3. Luminous intensity value is traceable to CIE127-2007 standards.

深圳市大靖科技有限公司 www.sz-dikj.com 专营:Kingbright(今台)全系列LED灯珠 Page 1/4 原装正品,国内库存,当天发货,技术支持 电话:0755-23611637/23611737 传真:0755-23611837

€ 2017 Kingbright. All Rights Reserved. Spec No: DSAA9431 / 1202000591 Rev No: V.10B Date: 09/13/2017

Kingbright

ELECTRICAL / OPTICAL CHARACTERISTICS at T_A=25°C

Parameter	Symbol	Emitting Color	Value		Unit
Parameter			Тур.	Max.	Unit
Wavelength at Peak Emission I_F = 20mA	λ_{peak}	Blue	460	-	nm
Dominant Wavelength I_F = 20mA	λ_{dom} ^[1]	Blue	465	-	nm
Spectral Bandwidth at 50% Φ REL MAX I _F = 20mA	Δλ	Blue	25	-	nm
Capacitance	С	Blue	100	-	pF
Forward Voltage $I_F = 20 \text{mA}$	V _F ^[2]	Blue	3.3	4.0	V
Reverse Current (V _R = 5V)	I _R	Blue	-	50	uA

Notes:

1. The dominant wavelength (λd) above is the setup value of the sorting machine. (Tolerance λd : ±1nm.)
 2. Forward voltage: ±0.1V.
 3. Wavelength value is traceable to CIE127-2007 standards.
 4. Excess driving current and / or operating temperature higher than recommended conditions may result in severe light degradation or premature failure.

ABSOLUTE MAXIMUM RATINGS at T_A=25°C

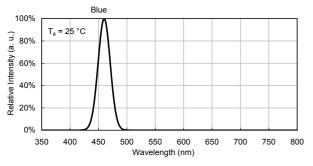
Parameter	Symbol	Value	Unit
Power Dissipation	P _D	120	mW
Reverse Voltage	V _R	5	V
Junction Temperature	Tj	115	°C
Operating Temperature	T _{op}	-40 to +85	°C
Storage Temperature	T _{stg}	-40 to +85	°C
DC Forward Current	I _F	30	mA
Peak Forward Current	۱ _{FM} ^[1]	150	mA
Electrostatic Discharge Threshold (HBM)	-	250	V

Notes: 1. 1/10 Duty Cycle, 0.1ms Pulse Width. 2. Relative humidity levels maintained between 40% and 60% in production area are recommended to avoid the build-up of static electricity – Ref JEDEC/JESD625-A and JEDEC/J-STD-033.

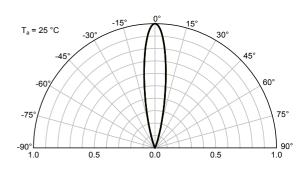
Kingbright

TECHNICAL DATA

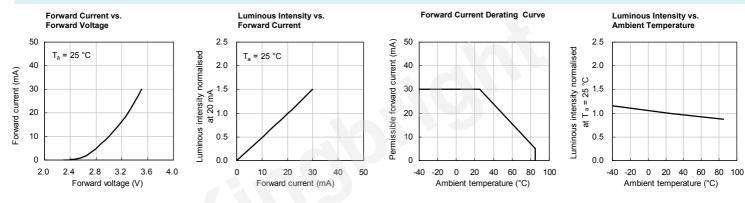




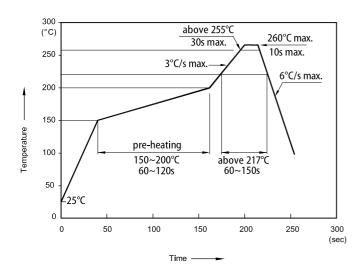
SPATIAL DISTRIBUTION



BLUE



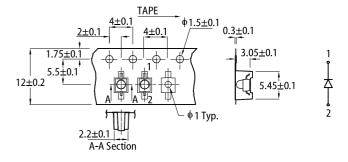
REFLOW SOLDERING PROFILE for LEAD-FREE SMD PROCESS



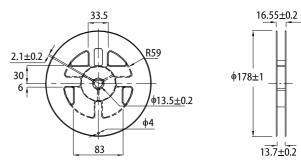
Notes:

- Don't cause stress to the LEDs while it is exposed to high temperature.
 The maximum number of reflow soldering passes is 2 times.
 Reflow soldering is recommended. Other soldering methods are not recommended as they might cause damage to the product

TAPE SPECIFICATIONS (units : mm)



REEL DIMENSION (units : mm)

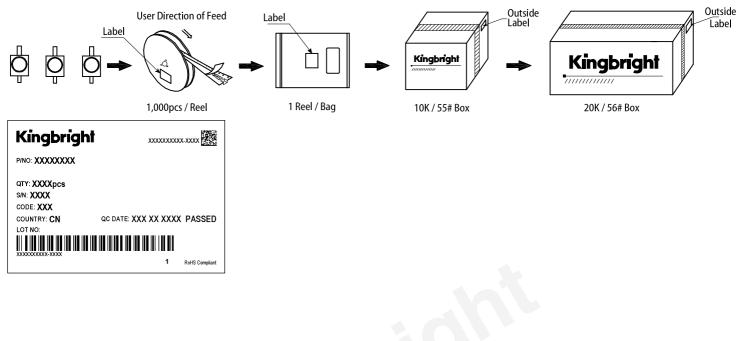


€ 2017 Kingbright. All Rights Reserved. Spec No: DSAA9431 / 1202000591 Rev No: V.10B Date: 09/13/2017

Kingbright

KM2520QBC-D03

PACKING & LABEL SPECIFICATIONS



PRECAUTIONARY NOTES

- 1. 2.
- The information included in this document reflects representative usage scenarios and is intended for technical reference only. The part number, type, and specifications mentioned in this document are subject to future change and improvement without notice. Before production usage customer should refer to the latest datasheet for the updated specifications.
- When using the products referenced in this document, please make sure the product is being operated within the environmental and electrical limits specified in the datasheet. If customer usage exceeds the specified limits, Kingbright will not be responsible for any subsequent issues. The information in this document applies to typical usage in consumer electronics applications. If customer's application has special reliability requirements or have life-threatening 3.
- 4. liabilities, such as automotive or medical usage, please consult with Kingbright representative for further assistance. The contents and information of this document may not be reproduced or re-transmitted without permission by Kingbright.
- 5.
- 6. All design applications should refer to Kingbright application notes available at http://www.