

# KAA-3528SURKCGKCT

3.5 x 2.8 mm Surface Mount LED Lamp



# **DESCRIPTIONS**

- The Hyper Red source color devices are made with AlGaInP on GaAs substrate Light Emitting Diode
- · The Green source color devices are made with AlGaInP on GaAs substrate Light Emitting Diode
- · Electrostatic discharge and power surge could damage the LEDs
- . It is recommended to use a wrist band or anti-electrostatic glove when handling the LEDs
- · All devices, equipments and machineries must be electrically grounded

### **FEATURES**

- Suitable for all SMD assembly and solder process
- · Available on tape and reel
- Package: 2000 pcs / reel
- Moisture sensitivity level: 3
- RoHS compliant

# **APPLICATIONS**

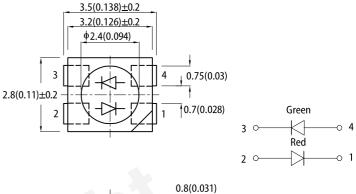
- Backlight
- · Status indicator
- · Home and smart appliances
- · Wearable and portable devices
- Healthcare applications

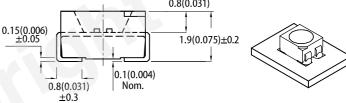
# **ATTENTION**

Observe precautions for handling electrostatic discharge sensitive devices



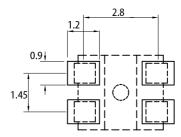
# **PACKAGE DIMENSIONS**





### RECOMMENDED SOLDERING PATTERN

(units: mm; tolerance: ± 0.1)



- 1. All dimensions are in millimeters (inches)
- 2. Tolerance is ±0.25(0.01") unless otherwise noted.

  3. The specifications, characteristics and technical data described in the datasheet are subject to
- change without prior notice.

  4. The device has a single mounting surface. The device must be mounted according to the specifications.

### **SELECTION GUIDE**

Part Number		Emitting Color (Material)	Lens Type	Iv (mcd) @ 20mA [2]		Viewing Angle [1]
				Min.	Тур.	201/2
		Liver Ded (AlCalaD)		200	320	
KAA-3528SURKCGKCT		■ Hyper Red (AlGaInP)	- Water Clear	*55	*100	120°
		Green (AlGalnP)		40	80	
				*40	*80	

Notes.

1. 01/2 is the angle from optical centerline where the luminous intensity is 1/2 of the optical peak value.

2. Luminous intensity / luminous flux: +/-15%.

\* Luminous intensity value is traceable to CIE127-2007 standards.

深圳市大靖科技有限公司

www.sz-diki.com

专营:Kingbright(今台)全系列LED灯珠 原装正品,国内库存,当天发货,技术支持

电话: 0755-23611637/23611737 传真: 0755-23611837

Page 1/4



© 2018 Kingbright. All Rights Reserved. Spec No: DSAJ7762 / 1201004058 Rev No: V.8A Date: 09/06/2018



# ELECTRICAL / OPTICAL CHARACTERISTICS at T<sub>A</sub>=25°C

Parameter	Symbol	Emitting Color	Value		Unit
, aramoto.			Тур.	Max.	J.III
Wavelength at Peak Emission I <sub>F</sub> = 20mA	$\lambda_{peak}$	Hyper Red Green	645 574	-	nm
Dominant Wavelength I <sub>F</sub> = 20mA	λ <sub>dom</sub> <sup>[1]</sup>	Hyper Red Green	630 570	-	nm
Spectral Bandwidth at 50% $\Phi$ REL MAX I <sub>F</sub> = 20mA	Δλ	Hyper Red Green	28 20	-	nm
Capacitance	С	Hyper Red Green	35 15	-	pF
Forward Voltage I <sub>F</sub> = 20mA	V <sub>F</sub> <sup>[2]</sup>	Hyper Red Green	1.95 2.1	2.5 2.5	V
Reverse Current (V <sub>R</sub> = 5V)	I <sub>R</sub>	Hyper Red Green	-	10 10	uA
Temperature Coefficient of $\lambda_{peak}$ $I_F$ = 20mA, -10° C $\leq~T \leq 85^{\circ}$ C	$TC_{\lambda peak}$	Hyper Red Green	0.14 0.12	-	nm/°C
Temperature Coefficient of $\lambda_{dom}$ I <sub>F</sub> = 20mA, -10° C $\leq$ T $\leq$ 85° C	$TC_{\lambdadom}$	Hyper Red Green	0.05 0.08	-	nm/°C
Temperature Coefficient of $V_F$ $I_F$ = 20mA, -10° C $\leq T \leq 85^\circ$ C	TC <sub>V</sub>	Hyper Red Green	-1.9 -1.9	-	mV/°C

### Notes:

# ABSOLUTE MAXIMUM RATINGS at T<sub>A</sub>=25°C

Parameter	Symbol	Val	Unit	
, aramotor		Hyper Red	Green	
Power Dissipation	$P_D$	75	75	mW
Reverse Voltage	V <sub>R</sub>	5	5	V
Junction Temperature	TJ	115	115	°C
Operating Temperature	T <sub>op</sub>	-40 To	°C	
Storage Temperature	T <sub>stg</sub>	-40 To	°C	
DC Forward Current	I <sub>F</sub>	30	30	mA
Peak Forward Current	I <sub>FM</sub> <sup>[1]</sup>	185	150	mA
Electrostatic Discharge Threshold (HBM)	-	3000	3000	V
Thermal Resistance (Junction / Ambient)	R <sub>th JA</sub> <sup>[2]</sup>	290	440	°C/W
Thermal Resistance (Junction / Solder point)	R <sub>th JS</sub> <sup>[2]</sup>	170	290	°C/W

Totics.

1. 1/10 Duty Cycle, 0.1ms Pulse Width.

2. R<sub>th. JA</sub>, R<sub>th. JS</sub> Results from mounting on PC board FR4 (pad size ≥ 16 mm² per pad).

3. Relative humidity levels maintained between 40% and 60% in production area are recommended to avoid the build-up of static electricity – Ref JEDEC/JESD625-A and JEDEC/J-STD-033.

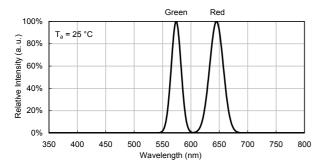


The dominant wavelength (λd) above is the setup value of the sorting machine. (Tolerance λd: ±1nm.)
 Forward voltage: ±0.1V.
 Wavelength value is traceable to CIE127-2007 standards.
 Excess driving current and / or operating temperature higher than recommended conditions may result in severe light degradation or premature failure.

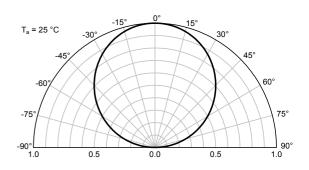


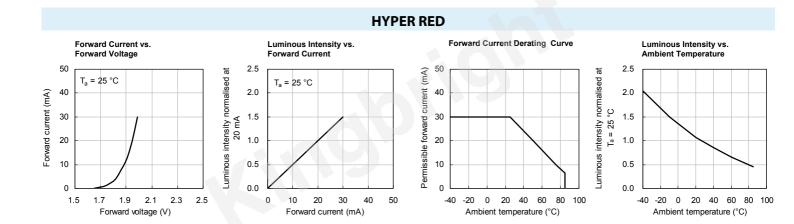
# **TECHNICAL DATA**

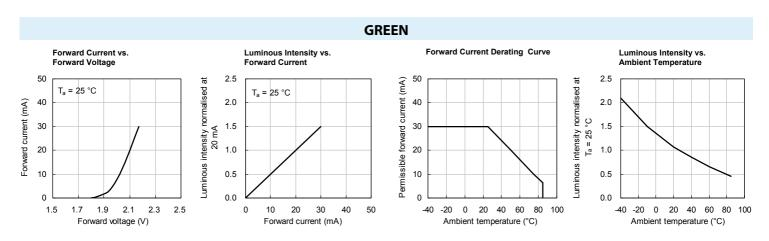
### **RELATIVE INTENSITY vs. WAVELENGTH**



### **SPATIAL DISTRIBUTION**









### REFLOW SOLDERING PROFILE for LEAD-FREE SMD PROCESS

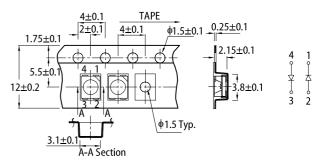
### 300 above 255°C (°C) 260°C max. 30s max 10s max. 250 3°C/s max 6°C/s max. 200 150 pre-heating 100 150~200°C above 217°C 60~120s 60~150s 50 0 50 100 200 (sec) Time

- 1. Don't cause stress to the LEDs while it is exposed to high temperature.
  2. The maximum number of reflow soldering passes is 2 times.
  3. Reflow soldering is recommended. Other soldering methods are not recommended as they might cause damage to the product.

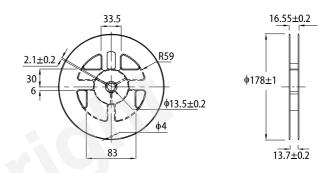
QC DATE: XXX XX XXXX PASSED

RoHS Compliant

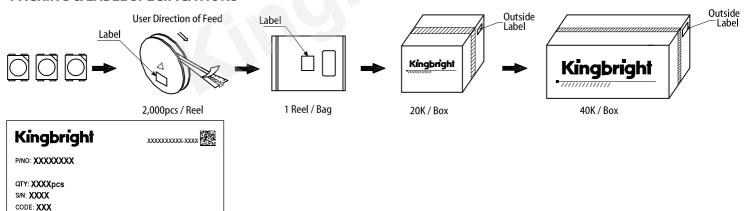
### TAPE SPECIFICATIONS (units:mm)



### **REEL DIMENSION** (units: mm)



# **PACKING & LABEL SPECIFICATIONS**



## **PRECAUTIONARY NOTES**

COUNTRY: CN

- The information included in this document reflects representative usage scenarios and is intended for technical reference only
- The part number, type, and specifications mentioned in this document are subject to future change and improvement without notice. Before production usage customer should refer to the latest datasheet for the updated specifications.
- When using the products referenced in this document, please make sure the product is being operated within the environmental and electrical limits specified in the datasheet. If customer usage exceeds the specified limits, Kingbright will not be responsible for any subsequent issues.

  The information in this document applies to typical usage in consumer electronics applications. If customer's application has special reliability requirements or have life-threatening
- liabilities, such as automotive or medical usage, please consult with Kingbright representative for further assistance.
- The contents and information of this document may not be reproduced or re-transmitted without permission by Kingbright.
- All design applications should refer to Kingbright application notes available at http://www

