

## KPBA-3010ESGC

3.0 mm x 1.0 mm Right Angle SMD Chip LED Lamp

## DESCRIPTIONS

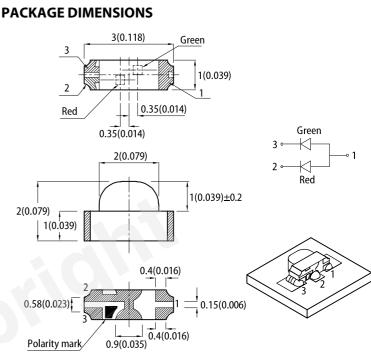
- The High Efficiency Red source color devices are Made with Gallium Arsenide Phosphide on Gallium Phosphide Orange Light Emitting Diode
- The Super Bright Green source color devices are made with Gallium Phosphide Green Light Emitting Diode

### FEATURES

- 3.0 x 2.0 x 1.0 mm right angle SMD LED, 1.0mm thickness
- Low power consumption
- Wide viewing angle
- · Ideal for backlight and indicator
- Package: 2000 pcs / reel
- Moisture sensitivity level: 3
- · Tinned pads for improved solderability
- RoHS compliant

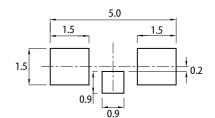
### **APPLICATIONS**

- Backlight
- Status indicator
- · Home and smart appliances
- · Wearable and portable devices
- Healthcare applications



### **RECOMMENDED SOLDERING PATTERN**

(units : mm; tolerance : ± 0.1)



1. All dimensions are in millimeters (inches)

Tolerance is ±0.15(0.006") unless otherwise noted.
The specifications, characteristics and technical data described in the datasheet are subject to

change without prior notice. 4. The device has a single mounting surface. The device must be mounted according to the specifications.

## SELECTION GUIDE

Part Number	Emitting Color (Material)	Lens Type	lv (mcd) @ 20mA <sup>[2]</sup>		Viewing Angle <sup>[1]</sup>	
			Min.	Тур.	201/2	
KPBA-3010ESGC	High Efficiency Red (GaAsP/GaP)	Water Clear	8	15		
			*3	*8	140°	
	Super Bright Green (GaP)		5	15		
			*5	*15		

#### Notes

Holes.
Holes.
Holes.
Holes.
Holes.
Holes.
Homous intensity / luminous flux: +/-15%.
Luminous intensity value is traceable to CIE127-2007 standards.

### 深圳市大靖科技有限公司 www.sz-dikj.com 专营:Kingbright(今台)全系列LED灯珠 Page 1/4 原装正品,国内库存,当天发货,技术支持 电话:0755-23611637/23611737 传真:0755-23611837

Spec No: DSAB8815 / 1203000795 Rev No: V.20A Date: 10/06/2017



# **Kingbright**

## ELECTRICAL / OPTICAL CHARACTERISTICS at T<sub>A</sub>=25°C

Parameter	Symbol	Emitting Color	Value		Unit
			Тур.	Max.	
Wavelength at Peak Emission $I_F$ = 20mA	$\lambda_{peak}$	High Efficiency Red Super Bright Green	627 565	-	nm
Dominant Wavelength I <sub>F</sub> = 20mA	$\lambda_{dom}$ <sup>[1]</sup>	High Efficiency Red Super Bright Green	617 568	-	nm
Spectral Bandwidth at 50% $\Phi$ REL MAX I <sub>F</sub> = 20mA	Δλ	High Efficiency Red Super Bright Green	45 30	-	nm
Capacitance	С	High Efficiency Red Super Bright Green	15 15	-	pF
Forward Voltage I <sub>F</sub> = 20mA	V <sub>F</sub> <sup>[2]</sup>	High Efficiency Red Super Bright Green	2 2.2	2.5 2.5	V
Reverse Current (V <sub>R</sub> = 5V)	I <sub>R</sub>	High Efficiency Red Super Bright Green	-	10 10	uA

Notes:

The dominant wavelength (λd) above is the setup value of the sorting machine. (Tolerance λd : ±1nm.)
Forward voltage: ±0.1V.
Wavelength value is traceable to CIE127-2007 standards.
Excess driving current and / or operating temperature higher than recommended conditions may result in severe light degradation or premature failure.

## ABSOLUTE MAXIMUM RATINGS at T<sub>A</sub>=25°C

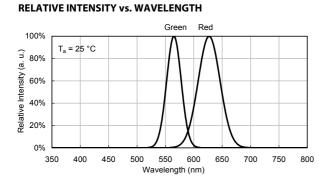
Parameter	Symbol	Va	Unit		
		High Efficiency Red	Super Bright Green		
Power Dissipation	P <sub>D</sub>	75	62.5	mW	
Reverse Voltage	V <sub>R</sub>	5	5	V	
Junction Temperature	TJ	125	110	°C	
Operating Temperature	T <sub>op</sub>	-40 T	°C		
Storage Temperature	T <sub>stg</sub>	-40 To +85		°C	
DC Forward Current	I <sub>F</sub>	30	25	mA	
Peak Forward Current	I <sub>FM</sub> <sup>[1]</sup>	160	140	mA	
Electrostatic Discharge Threshold (HBM)	-	8000	8000	V	

Notes: 1. 1/10 Duty Cycle, 0.1ms Pulse Width. 2. Relative humidity levels maintained between 40% and 60% in production area are recommended to avoid the build-up of static electricity – Ref JEDEC/JESD625-A and JEDEC/J-STD-033.

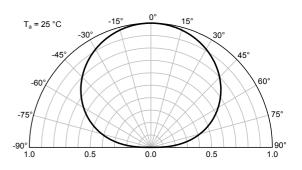
# Kingbright

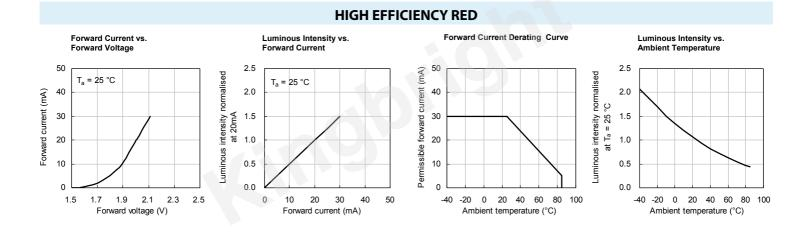
## **KPBA-3010ESGC**

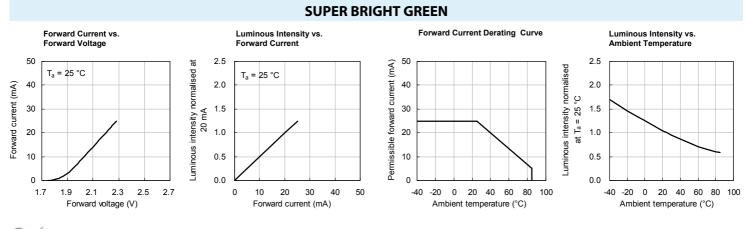
### **TECHNICAL DATA**



### SPATIAL DISTRIBUTION





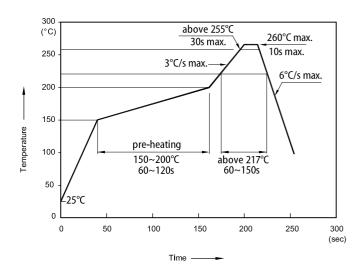


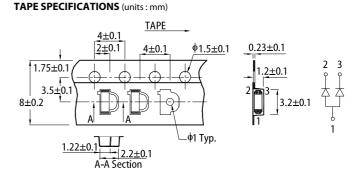
Spec No: DSAB8815 / 1203000795 Rev No: V.20A Date: 10/06/2017

# **Kingbright**

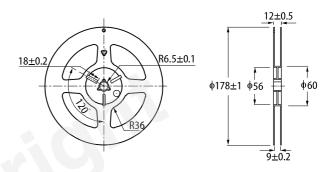
## **TECHNICAL DATA**

### **REFLOW SOLDERING PROFILE for LEAD-FREE SMD PROCESS**





**REEL DIMENSION** (units : mm)



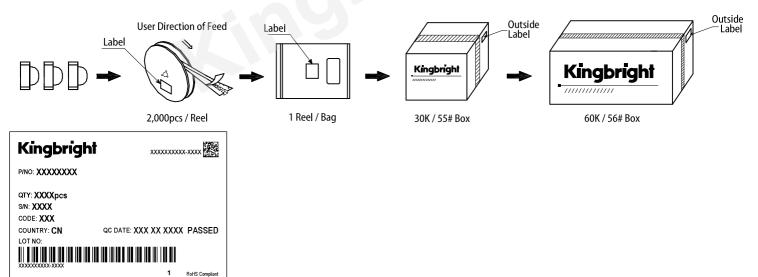
#### Notes

1. Don't cause stress to the LEDs while it is exposed to high temperature 2. The maximum number of reflow soldering passes is 2 times

The maximum number of reflow soldering passes is 2 times.
Reflow soldering is recommended. Other soldering methods are not recommended as they might

cause damage to the product.

### **PACKING & LABEL SPECIFICATIONS**



#### PRECAUTIONARY NOTES

- 1.
- The information included in this document reflects representative usage scenarios and is intended for technical reference only. The part number, type, and specifications mentioned in this document are subject to future change and improvement without notice. Before production usage customer should refer to the latest datasheet for the updated specifications.
- 3. When using the products referenced in this document, please make sure the product is being operated within the environmental and electrical limits specified in the datasheet. If customer usage exceeds the specified limits, Kingbright will not be responsible for any subsequent issues. The information in this document applies to typical usage in consumer electronics applications. If customer's application has special reliability requirements or have life-threatening
- 4. liabilities, such as automotive or medical usage, please consult with Kingbright representative for further assistance.
- 5 The contents and information of this document may not be reproduced or re-transmitted without permission by Kingbright
- 6. All design applications should refer to Kingbright application notes available at http://w